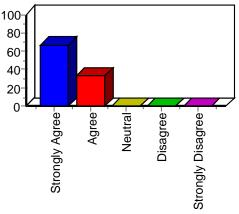
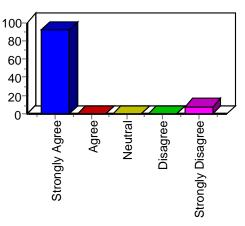
Item Analysis: 1. The material and discussions were relevant to the course.

Label	Value	Frequency	Percent
Strongly Agree	5	8	66.67
Agree	4	4	33.33
Neutral	3	0	0.00
Disagree	2	0	0.00
Strongly Disagree	1	0	0.00
Total Valid		12	100.00



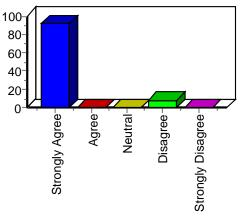
Item Analysis: 2. Sufficient time was allocated to introduce the concepts.

-			
Label	Value	Frequency	Percent
Strongly Agree	5	11	91.67
Agree	4	0	0.00
Neutral	3	0	0.00
Disagree	2	0	0.00
Strongly Disagree	1	1	8.33
Total Valid		12	100.00



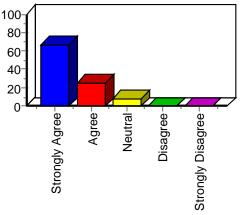
Item Analysis: 3. The number of credits was sufficient for the workload.

Label	Value	Frequency	Percent
Strongly Agree	5	11	91.67
Agree	4	0	0.00
Neutral	3	0	0.00
Disagree	2	1	8.33
Strongly Disagree	1	0	0.00
Total Valid		12	100.00



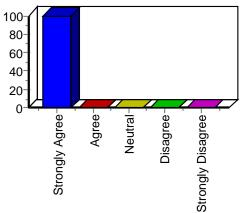
Item Analysis: 4. The material was presented in an organized and understandable way.

Label	Value	Frequency	Percent
Strongly Agree	5	8	66.67
Agree	4	3	25.00
Neutral	3	1	8.33
Disagree	2	0	0.00
Strongly Disagree	1	0	0.00
Total Valid		12	100.00



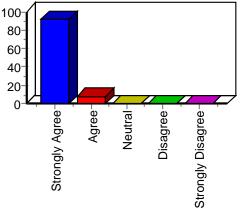
Item Analysis: 5. The curriculum was challenging and stimulating.

Label	Value	Frequency	Percent
Strongly Agree	5	12	100.00
Agree	4	0	0.00
Neutral	3	0	0.00
Disagree	2	0	0.00
Strongly Disagree	1	0	0.00
Total Valid		12	100.00



Item Analysis: 6. Overall, I am satisfied with my learning and with the quality of the course.

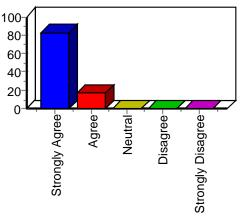
Label	Value	Frequency	Percent
Strongly Agree	5	11	91.67
Agree	4	1	8.33
Neutral	3	0	0.00
Disagree	2	0	0.00
Strongly Disagree	1	0	0.00
Total Valid		12	100.00



Rauscher, Morgan - Spring 2010 DIVA 303 S001

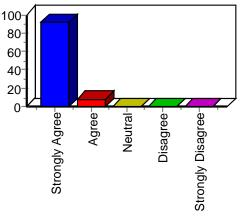
Label	Value	Frequency	Percent
Strongly Agree	5	10	83.33
Agree	4	2	16.67
Neutral	3	0	0.00
Disagree	2	0	0.00
Strongly Disagree	1	0	0.00
Total Valid		12	100.00

Item Analysis: 7. The Instructor stimulated my interests in the course.



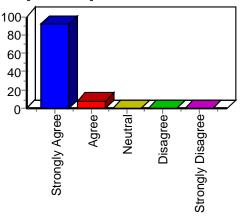
Item Analysis: 8. The Instructor promoted an environment that helped me learn.

Label	Value	Frequency	Percent
Strongly Agree	5	11	91.67
Agree	4	1	8.33
Neutral	3	0	0.00
Disagree	2	0	0.00
Strongly Disagree	1	0	0.00
Total Valid		12	100.00



Item Analysis: 9. The Instructor encouraged class participation.

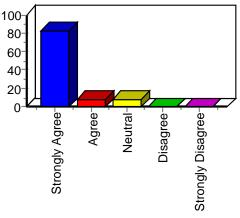
Label	Value	Frequency	Percent
Strongly Agree	5	11	91.67
Agree	4	1	8.33
Neutral	3	0	0.00
Disagree	2	0	0.00
Strongly Disagree	1	0	0.00
Total Valid		12	100.00



Rauscher, Morgan - Spring 2010 DIVA 303 S001

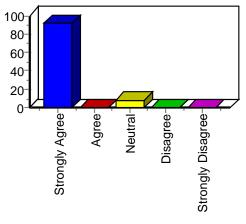
Item Analysis: 10. The Instructor used class time effectively.

Label	Value	Frequency	Percent
Strongly Agree	5	10	83.33
Agree	4	1	8.33
Neutral	3	1	8.33
Disagree	2	0	0.00
Strongly Disagree	1	0	0.00
Total Valid		12	100.00



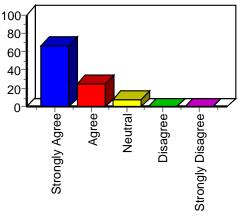
Item Analysis: 11. The Instructor demonstrated current knowledge of the subject.

Label	Value	Frequency	Percent
Strongly Agree	5	11	91.67
Agree	4	0	0.00
Neutral	3	1	8.33
Disagree	2	0	0.00
Strongly Disagree	1	0	0.00
Total Valid		12	100.00



Item Analysis: 12. Grading criteria were clearly described and discussed.

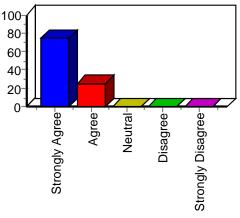
Label	Value	Frequency	Percent
Strongly Agree	5	8	66.67
Agree	4	3	25.00
Neutral	3	1	8.33
Disagree	2	0	0.00
Strongly Disagree	1	0	0.00
Total Valid		12	100.00



Rauscher, Morgan - Spring 2010 DIVA 303 S001

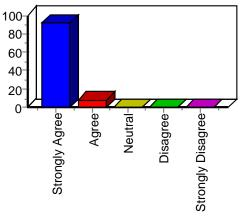
Item Analysis: 13. The Instructor gave constructive feedback.

Label	Value	Frequency	Percent
Strongly Agree	5	9	75.00
Agree	4	3	25.00
Neutral	3	0	0.00
Disagree	2	0	0.00
Strongly Disagree	1	0	0.00
Total Valid		12	100.00



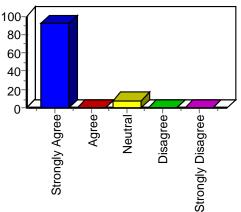
Item Analysis: 14. The Instructor was respectful and considerate.

Label	Value	Frequency	Percent
Strongly Agree	5	11	91.67
Agree	4	1	8.33
Neutral	3	0	0.00
Disagree	2	0	0.00
Strongly Disagree	1	0	0.00
Total Valid		12	100.00



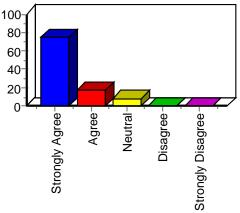
Item Analysis: 15. The Instructor was accessible to students.

Label	Value	Frequency	Percent
Strongly Agree	5	11	91.67
Agree	4	0	0.00
Neutral	3	1	8.33
Disagree	2	0	0.00
Strongly Disagree	1	0	0.00
Total Valid		12	100.00



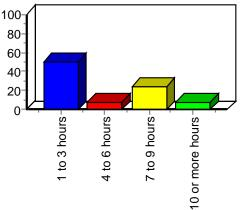
Item Analysis: 16. The group dynamic in the class was positive for learning.

Label	Value	Frequency	Percent
Strongly Agree	5	9	75.00
Agree	4	2	16.67
Neutral	3	1	8.33
Disagree	2	0	0.00
Strongly Disagree	1	0	0.00
Total Valid		12	100.00



Item Analysis: 17. On average, how much time per week do you spend preparing for this course?

Label	Value	Frequency	Percent
1 to 3 hours	1	6	50.00
4 to 6 hours	2	1	8.33
7 to 9 hours	3	3	25.00
10 or more hours	4	1	8.33
Total Valid		11	91.67
Total Missing	-1	1	8.33
Total		12	100.00



Comment Report: Comments

Comment

Morgan was very available if I needed help - I took advantage of this. He definetly has a talent for instructing. I found the class easy to get excited about and it ended up being my favourite class and Morgan is for sure the instructor I respect the most at Emily Carr. It is unfortunate that he won't be teaching here any longer.

Great teacher. Super enthusiastic. Gave confidence to students to be able to take on electronic projects. Gave us the tools to be autonomous. Thanks Morgan!

he is good

The course wAs A perfect bAIAnce of fun ANd chAlleNgiNg work. I'm AMAzed by All of our leArning outcomes

Too much information crammed into one course. Wish we could slow down practice cover concepts more. school needs to have more instructor knowing moer about technology.